

Order #: 35193 Order Name: KADENWOOD ROLLON LEVEL 2 Batch#: 0819711071 Received: 09/04/2019 Completed: 09/09/2019 Kadenwood, LLC 450 Newport Center Drive Suite 630 Newport Beach CA, 92660 (949) 287-6789 traci@kadenwoodbrands.com



#### Sample



N/D D9-THC 0.881% Total CBD

652.1 mg Cannabinoids per bottle 652.1 mg CBD per bottle

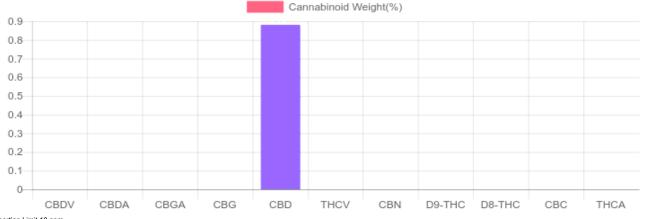
1 bottle = 74 ml per bottle x density (1) x Cannabinoid concentration

#### **Cannabinoids Test**

SHIMADZU INTEGRATED UPLC-PDA

GSL SOP 400 PREPARED: 09/04/2019 19:27:43 UPLOADED: 09/05/2019 16:44:22

Cannabinoids	LOQ	weight(%)	mg/g	mg/bottle
D9-THC	10 PPM	N/D	N/D	N/D
THCA	10 PPM	N/D	N/D	N/D
CBD	10 PPM	0.881%	8.812	652.1
CBDA	20 PPM	N/D	N/D	N/D
CBDV	20 PPM	N/D	N/D	N/D
CBC	10 PPM	N/D	N/D	N/D
CBN	10 PPM	N/D	N/D	N/D
CBG	10 PPM	N/D	N/D	N/D
CBGA	20 PPM	N/D	N/D	N/D
D8-THC	10 PPM	N/D	N/D	N/D
THCV	10 PPM	N/D	N/D	N/D
TOTAL D9-THC		N/D	N/D	N/D
TOTAL CBD*		0.881%	8.812	652.1
TOTAL CANNABINOID	)S	0.881%	8.812	652.1



Reporting Limit 10 ppm
\*Total CBD = CBD + CBDA x 0.877
N/D - Not Detected, B/LOQ - Below Limit of Quantification



4001 SW 47th Avenue Suite 208 Davie, FL 33314 1-833-TEST-CBD info@greenscientificlabs.com





Green Scientific Labs uses its best efforts to deliver high quality results and to verify that the data contained therein are based on sound scientific judgment and levels listed are guidelines only and all data was reported based on standard laboratory procedures and deviations. However Green Scientific Labs makes no warranties or claims to that effect and further shall not be liable for any damage or misrepresentation that may result from the use or misuse of the data contained herein in any way. Further, Green Scientific Labs makes no claims regarding representations of the analyzed sample to the larger batch from which it was taken. Data and information in this report are intended solely for the individual(s) for whom samples were submitted and as part of our strict confidentiality policy, Green Scientific Labs can only discuss results with the original client of record.



Order #: 35193 Order Name: KADENWOOD ROLLON LEVEL 2 Batch#: 0819711071 Received: 09/04/2019 Completed: 09/09/2019

Kadenwood, LLC 450 Newport Center Drive Suite 630 Newport Beach CA, 92660 (949) 287-6789 traci@kadenwoodbrands.com



**TERPENES: TOTAL (0.210%)** 

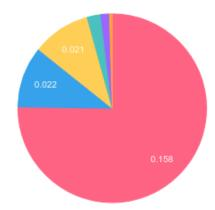
Headspace GCMS - Shimadzu GCMS QP2020 with HS20

Terpene	Results (%)	LOQ (%)	LOD (%)
ALPHA-BISABOLOL	0.158%	0.0067%	0.0063%
CARYOPHYLLENE	B/LOQ	0.0067%	0.0063%
GERANIOL	0.022%	0.0067%	0.0063%
ISOPULEGOL	0.021%	0.0067%	0.0063%
LINALOOL	B/LOQ	0.0067%	0.0063%
TRANS-BETA-OCIMENE	B/LOQ	0.0067%	0.0031%

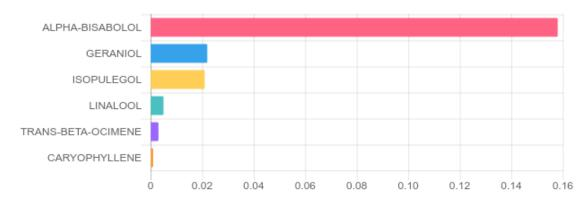
GSL SOP 404

Prepared: 09/04/2019 21:02:07 Uploaded: 09/06/2019 14:50:15

#### **Terpenes Breakdown**



### **Top Terpenes Results:**



#### Tested for but not present:

ALPHA-PINENE, CAMPHENE, BETA-MYRCENE, BETA-PINENE, 3-CARENE, ALPHA-TERPINENE, LIMONENE, P-CYMENE, CIS-BETA-OCIMENE, EUCALYPTOL, GAMMA.-TERPINENE, TERPINOLENE, HUMULENE, CIS-NEROLIDOL, TRANS-NEROLIDOL, GUAIOL, CARYOPHYLLENE OXIDE



4001 SW 47th Avenue Suite 208 Davie, FL 33314 1-833-TEST-CBD info@greenscientificlabs.com



Dr. Andrew Hall. Ph.D., CSO & Lab Director

Green Scientific Labs uses its best efforts to deliver high quality results and to verify that the data contained therein are based on sound scientific judgment and levels listed are guidelines only and all data was reported based on standard laboratory procedures and deviations. However Green Scientific Labs makes no warranties or claims to that effect and further shall not be liable for any damage or misrepresentation that may result from the use or misuse of the data contained herein in any way. Further, Green Scientific Labs makes no claims regarding representations of the analyzed sample to the larger batch from which it was taken. Data and information in this report are intended solely for the individual(s) for whom samples were submitted and as part of our strict confidentiality policy, Green Scientific Labs can only discuss results with the original client of record.



Order #: 35193 Order Name: KADENWOOD ROLLON LEVEL 2 Batch#: 0819711071 Received: 09/04/2019 Completed: 09/09/2019

Kadenwood, LLC 450 Newport Center Drive Suite 630 Newport Beach CA, 92660 (949) 287-6789 traci@kadenwoodbrands.com



#### **PESTICIDE ANALYSIS:**

GSL SOP 401 PREPARED: 09/04/2019 21:58:37 UPLOADED: 09/06/2019 14:19:07

GCMS-MS - Shimadzu GCMS-TQ8040

Pesticide	Action Level (ppm)	Results LOQ (ppm) (ppm)		LOD (ppm)	
CAPTAN	0.700	N/D	0.003	0.001	
CHLORDANE	0.100	N/D	0.003	0.001	
CHLORFENAPYR	0.100	N/D	0.003	0.001	
COUMAPHOS	0.100	N/D	0.003	0.001	

Pesticide	Action Level	LOQ	LOD	
resticide	(ppm)	(ppm)	(ppm)	(ppm)
CYFLUTHRIN	2.000	N/D	0.003	0.001
CYPERMETHRIN	1.000	N/D	0.003	0.001
PARATHION-METHYL	0.100	N/D	0.003	0.001
PENTACHLORONITROBENZEN	€ 0.100	N/D	0.003	0.001

LCMS-MS - Shimadzu LCMS-8060

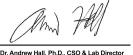
Pesticide	Action Level (ppm)	Results (ppm)	LOQ (ppm)	LOD (ppm)	Pesticide	Action Level (ppm)	Results (ppm)	LOQ (ppm)	LOD (ppm)
ABAMECTIN B1A	0.100	N/D	0.005	0.001	IMAZALIL	0.100	N/D	0.005	0.001
ACEPHATE	0.100	N/D	0.001	0.001	IMIDACLOPRID	5.000	N/D	0.005	0.001
ACEQUINOCYL	0.100	N/D	0.001	0.001	KRESOXIM-METHYL	0.100	N/D	0.010	0.005
ACETAMIPRID	0.100	N/D	0.005	0.001	MALATHION	0.500	N/D	0.005	0.001
ALDICARB	0.100	N/D	0.005	0.001	METALAXYL	2.000	N/D	0.001	0.001
AZOXYSTROBIN	0.100	N/D	0.001	0.001	METHIOCARB	0.100	N/D	0.005	0.001
BIFENAZATE	0.100	N/D	0.005	0.001	METHOMYL	1.000	N/D	0.001	0.001
BIFENTHRIN	3.000	N/D	0.005	0.001	MEVINPHOS	0.100	N/D	0.001	0.001
BOSCALID	0.100	N/D	0.005	0.001	MYCLOBUTANIL	0.100	N/D	0.005	0.001
CARBARYL	0.500	N/D	0.003	0.001	NALED	0.100	N/D	0.005	0.001
CARBOFURAN	0.100	N/D	0.001	0.001	OXAMYL	0.500	N/D	0.001	0.001
CHLORANTRANILIPROLE	10.000	N/D	0.005	0.005	PACLOBUTRAZOL	0.100	N/D	0.005	0.001
CHLORPYRIFOS	0.100	N/D	0.001	0.001	PERMETHRINS	0.500	N/D	0.005	0.001
CLOFENTEZINE	0.100	N/D	0.001	0.001	PHOSMET	0.100	N/D	0.005	0.001
DAMINOZIDE	0.100	N/D	0.005	0.001	PIPERONYL	0.000	N/D	0.004	0.004
DIAZANON	0.100	N/D	0.001	0.001	BUTOXIDE	3.000	N/D	0.001	0.001
DICHLORVOS	0.100	N/D	0.005	0.001	PRALLETHRIN	0.100	N/D	0.005	0.005
DIMETHOATE	0.100	N/D	0.001	0.001	PROPICONAZOLE	0.100	N/D	0.010	0.005
DIMETHOMORPH	2.000	N/D	0.005	0.001	PROPOXUR	0.100	N/D	0.001	0.001
ETHOPROPHOS	0.100	N/D	0.001	0.001	PYRETHRINS	0.500	N/D	0.005	0.005
ETOFENPROX	0.100	N/D	0.001	0.001	(PYRETHRIN I)	0.500	N/D	0.005	0.005
ETOXAZOLE	0.100	N/D	0.010	0.005	PYRIDABEN	0.100	N/D	0.005	0.001
FENHEXAMID	0.100	N/D	0.005	0.001	SPINETORAM	0.100	N/D	0.001	0.001
FENOXYCARB	0.100	N/D	0.005	0.001	SPINOSAD	0.100	N/D	0.001	0.001
FENPYROXIMATE	0.100	N/D	0.001	0.001	SPIROMESIFEN	0.100	N/D	0.005	0.001
FIPRONIL	0.100	N/D	0.003	0.001	SPIROTETRAMAT	0.100	N/D	0.001	0.001
FLONICAMID	0.100	N/D	0.025	0.010	SPIROXAMINE	0.100	N/D	0.001	0.001
FLUDIOXONIL	0.100	N/D	0.003	0.001	TEBUCONAZOLE	0.100	N/D	0.005	0.001
HEXYTHIAZOX	0.100	N/D	0.005	0.001	THIACLOPRID	0.100	N/D	0.001	0.001
					THIAMETHOXAM	5.000	N/D	0.001	0.001
					TRIFLOXYSTROBIN	0.100	N/D	0.001	0.001

N/D = Not Detected, A/LOQ = Above LOQ Level, B/LOQ = Below LOQ Level, B/LOD = Below LOD Level



4001 SW 47th Avenue Suite 208 Davie, FL 33314 1-833-TEST-CBD info@greenscientificlabs.com





Dr. Andrew Hall. Ph.D., CSO & Lab Director

Green Scientific Labs uses its best efforts to deliver high quality results and to verify that the data contained therein are based on sound scientific judgment and levels listed are guidelines only and all data was reported based on standard laboratory procedures and deviations. However Green Scientific Labs makes no warranties or claims to that effect and further shall not be liable for any damage or misrepresentation that may result from the use or misuse of the data contained herein in any way. Further, Green Scientific Labs makes no claims regarding representations of the analyzed sample to the larger batch from which it was taken. Data and information in this report are intended solely for the individual(s) for whom samples were submitted and as part of our strict confidentiality policy, Green Scientific Labs can only discuss results with the original client of record.



Order #: 35193 Order Name: KADENWOOD ROLLON LEVEL 2 Batch#: 0819711071 Received: 09/04/2019 Completed: 09/09/2019

Kadenwood, LLC 450 Newport Center Drive Suite 630 Newport Beach CA, 92660 (949) 287-6789 traci@kadenwoodbrands.com



#### **RESIDUAL SOLVENTS:**

Headspace GCMS - Shimadzu GCMS QP2020 with HS20

GSL SOP 405 Prepared: 09/04/2019 18:54:17 Uploaded: 09/05/2019 14:51:12

Residual Solvent	Action Level (ppm)	Results (ppm)	LOQ (ppm)	LOD (ppm)
ACETONE	5,000	B/LOQ	140	20
ACETONITRILE	410	N/D	25	1
BENZENE	1	N/D	1	0.5
BUTANE	5,000	N/D	50	10
CHLOROFORM	1	N/D	1	0.5
DICHLOROETHANE	1	N/D	1	0.5
DICHLOROMETHANE	1	N/D	1	0.5
ETHANOL	5,000	B/LOQ	140	20
ETHYL ACETATE	5,000	B/LOQ	140	20
ETHYL ETHER	5,000	N/D	140	20
ISOPROPYL ALCOHOL	5,000	B/LOQ	140	20
METHANOL	3,000	N/D	100	20
N-HEPTANE	5,000	N/D	140	20
N-HEXANE	290	N/D	18	10
PENTANE	5,000	N/D	140	20
PROPANE	5,000	N/D	20	1
TOLUENE	890	N/D	53	1
TRICHLOROETHENE	1	N/D	0	0
XYLENES	2,170	N/D	130	20



4001 SW 47th Avenue Suite 208 Davie, FL 33314 1-833-TEST-CBD info@greenscientificlabs.com





Green Scientific Labs uses its best efforts to deliver high quality results and to verify that the data contained therein are based on sound scientific judgment and levels listed are guidelines only and all data was reported based on standard laboratory procedures and deviations. However Green Scientific Labs makes no warranties or claims to that effect and further shall not be liable for any damage or misrepresentation that may result from the use or misuse of the data contained herein in any way. Further, Green Scientific Labs makes no claims regarding representations of the analyzed sample to the larger batch from which it was taken. Data and information in this report are intended solely for the individual(s) for whom samples were submitted and as part of our strict confidentiality policy, Green Scientific Labs can only discuss results with the original client of record.



Order #: 35193 Order Name: KADENWOOD **ROLLON LEVEL 2** Batch#: 0819711071 Received: 09/04/2019 Completed: 09/09/2019

Kadenwood, LLC 450 Newport Center Drive Suite 630 Newport Beach CA, 92660 (949) 287-6789 traci@kadenwoodbrands.com



### **Mycotoxin Analysis:**

LC-MS - Shimadzu LCMS-8060 GSL SOP 401

Uploaded: 09/06/2019 18:19:53

**Microbial Analysis:** 

Analyte	Action LvI (ppb)	Results (ppb)
AFLATOXIN B1	20	N/D
AFLATOXIN B2	20	N/D
AFLATOXIN G1	20	N/D
AFLATOXIN G2	20	N/D
OCHRATOXIN A	20	N/D

LOQ is 4ppb, LOD is 1ppb

### **Heavy Metals Analysis:**

ICP-MS - Shimadzu ICPMS-2030 GSL SOP 403

Uploaded: 09/09/2019 14:38:51

Metal	Action Level (ppb)	Result (ppb)		
ARSENIC (AS)	200	B/LOQ		
CADMIUM (CD)	200	B/LOQ		
MERCURY (HG)	100	B/LOQ		
LEAD (PB)	500	B/LOQ		

Lower Limit of Quantitation (LOQ) is 75 ppb

Microbial Analysis GSL SOP 406 Uploaded: 09/09/2019 14:39:13

PCR - Agilent AriaMX <b>Test</b>	Test Method Used	Device Used	LOD	Allowable Criteria	Actual Result	Pass/Fail
STEC E.COLI*	USP 61/62†	ARIAMX PCR	2 COPIES OF DNA	PRESENCE / ABSENT	BELOW LOD	PASS
SALMONELLA*	USP 61/62†	ARIAMX PCR	5 COPIES OF DNA	PRESENCE / ABSENT	BELOW LOD	PASS
ASPERGILLUS	USP 61/62†	ARIAMX PCR	ASP_LOD***	PRESENCE / ABSENT	BELOW LOD	PASS
YEAST AND MOLD	USP 61/62†	ARIAMX PCR	363.05518 CFU/G**	1,000	BELOW THRESHOLD	PASS
TOTAL AEROBIC BACTERIA	USP 61/62†	ARIAMX PCR	0.25316 CFU/G**	10,000	BELOW THRESHOLD	PASS
COLIFORM	USP 61/62†	ARIAMX PCR	3.41539 CFU/G**	100	BELOW THRESHOLD	PASS
ENTEROBACTERIACEAE	USP 61/62†	ARIAMX PCR	0.32951 CFU/G**	100	BELOW THRESHOLD	PASS

<sup>†</sup> USP 61 (enumeration of bacteria TAC, TYM, and ENT/Coliform), USP 62 (identifying specific species E.coli Aspergillus etc)

#### Water Activity:

HD-3A Water Activity Meter - GSL SOP 407

Uploaded: 09/06/2019 18:19:53

Water

### Filth and Foreign Materials Analysis:

Microscope - Amscope Simul-Focal Trinocular Stereo Zoom Microscope - GSL SOP 409

Uploaded: 09/06/2019 18:19:53

Pass: No Foreign Materials Detected



4001 SW 47th Avenue Suite 208 Davie, FL 33314 1-833-TEST-CBD info@greenscientificlabs.com



Dr. Andrew Hall. Ph.D., CSO & Lab Director

Green Scientific Labs uses its best efforts to deliver high quality results and to verify that the data contained therein are based on sound scientific judgment and levels listed are guidelines only and all data was reported based on standard laboratory procedures and deviations. However Green Scientific Labs makes no warranties or claims to that effect and further shall not be liable for any damage or misrepresentation that may result from the use or misuse of the data contained herein in any way. Further, Green Scientific Labs makes no claims regarding representations of the analyzed sample to the larger batch from which it was taken. Data and information in this report are intended solely for the individual(s) for whom samples were submitted and as part of our strict confidentiality policy. Green Scientific Labs can only discuss results with the original client of record.

STEC and Salmonella run as Multiplex

<sup>\*\*</sup> CFU/g Calculation based on Select Category Type Gummy MIP/Extract Flower matrix

<sup>\*\*\*</sup> Flavus = 2 Copies of DNA / Fumigatis = 2 Copies of DNA Niger = 20 Copies of DNA / Terrus = 10 copies of DNA