

Order #: 46267 Order Name: LEVEL 3 Batch#: 5000012020 Received: 01/21/2020 Completed: 01/27/2020 Kadenwood Brands https://selectmylevel.com info@selectmylevel.com



Sample



Cannabinoid Summary

N/D D9-THC

9.301% Total CBD

5,292.1 mg Cannabinoids per unit

5,274.0 mg CBD per unit

1 unit = 60 ml per unit x density (0.945) x Cannabinoid concentration

Batch Info

ID: 012071115 Date: 01/09/2020

Exp. Date: 01/31/2022

Size: 612000

Total Qty Produced: 612000

Report Download Info

URL: https://www.verifycbd.com/report/4712zb4bb

Testing Summary

Tested Cannabinoids

Pass Pesticide **Tested Terpenes**

Pass Microbial

Pass Residual Solvents

Pass Mycotoxin

Pass Heavy Metals

Tested Water Activity

Pass Filth and Foreign

THCA CBD 9.294% CBDA 0.008% CBDV 0.031% CBC CBN CBG **CBGA** D8-THC THCV

Instruments

GCMS-MS - Shimadzu GCMS-TQ8040 LCMS-MS - Shimadzu LCMS-8060 Headspace GCMS - Shimadzu GCMS QP2020 with HS20 SHIMADZU INTEGRATED UPLC-PDA ICP-MS - Shimadzu ICPMS-2030 LC-MS - Shimadzu LCMS-8060 PCR - Agilent AriaMX HD-3A Water Activity Meter Amscope Simul-Focal Trinocular Stereo Zoom Microscope

SOPS

D9-THC

Cannabinoids Test - GSL SOP 400 Terpenes Test - GSL SOP 404 Pesticide Analysis - GSL SOP 401 Residual Solvents - GSL SOP 405 Heavy Metals Analysis- GSL SOP 403 Mycotoxin Analysis - GSL SOP 401 Microbial Analysis - GSL SOP 406 Water Activity - GSL SOP 407 Filth and Foreign Materials Analysis - GSL SOP 409

Dr. Andrew Hall, Ph.D., Chief Scientific Officer

Ben Witten, MS, MT., Lab Director

Green Scientific Labs info@greenscientificlabs.com 1-833 TEST CBD







Green Scientific Labs uses its best efforts to deliver high quality results and to verify that the data contained therein are based on sound scientific judgment and levels listed are guidelines only and all data was reported based on standard laboratory procedures and deviations. However Green Scientific Labs makes no warranties or claims to that effect and further shall not be liable for any damage or misrepresentation that may result from the use or misuse of the data contained herein in any way. Further, Green Scientific Labs makes no claims regarding representations of the analyzed sample to the larger batch from which it was taken. Data and information in this report are intended solely for the individual(s) for whom samples were submitted and as part of our strict confidentiality policy, Green Scientific Labs can only discuss results with the original client of record



Order #: 46267 Order Name: LEVEL 3 Batch#: 5000012020 Received: 01/21/2020 Completed: 01/27/2020 Kadenwood Brands https://selectmylevel.com info@selectmylevel.com



Sample



N/D D9-THC 9.301% Total CBD

5,292.1 mg Cannabinoids per unit

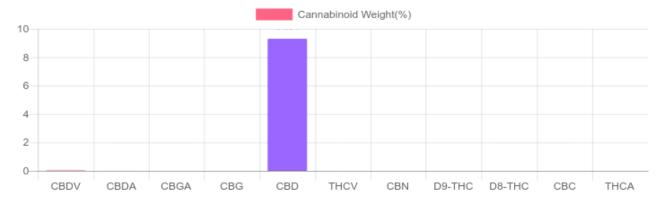
5,274.0 mg CBD per unit

1 unit = 60 ml per unit x density (0.945) x Cannabinoid concentration

Cannabinoids Test

SHIMADZU INTEGRATED UPLC-PDA

GSL SOP 400	PREPARED: 01/	21/2020 16:47:35	UPLOADED: 01	/22/2020 11:42:44
Cannabinoids	LOQ	weight(%)	mg/g	mg/unit
D9-THC	10 PPM	N/D	N/D	N/D
THCA	10 PPM	N/D	N/D	N/D
CBD	10 PPM	9.294%	92.942	5,269.8
CBDA	20 PPM	0.008%	0.085	4.8
CBDV	20 PPM	0.031%	0.309	17.5
CBC	10 PPM	N/D	N/D	N/D
CBN	10 PPM	N/D	N/D	N/D
CBG	10 PPM	N/D	N/D	N/D
CBGA	20 PPM	N/D	N/D	N/D
D8-THC	10 PPM	N/D	N/D	N/D
THCV	10 PPM	N/D	N/D	N/D
TOTAL D9-THC		N/D	N/D	N/D
TOTAL CBD*		9.301%	93.017	5,274.0
TOTAL CANNABINOIDS		9.333%	93.336	5,292.1



Reporting Limit 10 ppm
*Total CBD = CBD + CBDA x 0.877
N/D - Not Detected, B/LOQ - Below Limit of Quantification

Dr. Andrew Hall, Ph.D., Chief Scientific Officer

Ben Witten, MS, MT., Lab Director

Green Scientific Labs info@greenscientificlabs.com 1-833 TEST CBD







Green Scientific Labs uses its best efforts to deliver high quality results and to verify that the data contained therein are based on sound scientific judgment and levels listed are guidelines only and all data was reported based on standard laboratory procedures and deviations. However Green Scientific Labs makes no warranties or claims to that effect and further shall not be liable for any damage or misrepresentation that may result from the use or misuse of the data contained herein in any way. Further, Green Scientific Labs makes no claims regarding representations of the analyzed sample to the larger batch from which it was taken. Data and information in this report are intended solely for the individual(s) for whom samples were submitted and as part of our strict confidentiality policy, Green Scientific Labs can only discuss results with the original client of record.



Order #: 46267 Order Name: LEVEL 3 Batch#: 5000012020 Received: 01/21/2020 Completed: 01/27/2020 Kadenwood Brands https://selectmylevel.com info@selectmylevel.com



TERPENES: TOTAL (0.212%)

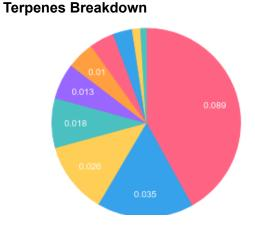
Headspace GCMS - Shimadzu GCMS QP2020 with HS20

Terpene	Results (%)	LOQ (%)	LOD (%)
ALPHA-PINENE	0.010%	0.0067%	0.0063%
BETA-PINENE	0.013%	0.0067%	0.0063%
CARYOPHYLLENE	0.009%	0.0067%	0.0063%
CARYOPHYLLENE OXIDE	0.026%	0.0067%	0.0063%
EUCALYPTOL	0.089%	0.0067%	0.0063%
GERANIOL	0.018%	0.0067%	0.0063%
ISOPULEGOL	0.007%	0.0067%	0.0063%
LIMONENE	0.035%	0.0067%	0.0063%
TRANS-BETA-OCIMENE	B/LOQ	0.0067%	0.0031%
TRANS-NEROLIDOL	B/LOQ	0.0067%	0.0063%

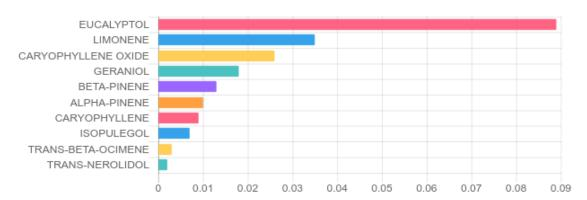
Prepared: 01/21/2020 17:04:34

Uploaded: 01/22/2020 09:03:37

GSL SOP 404



Top Terpenes Results:



Tested for but not present:

CAMPHENE, BETA-MYRCENE, 3-CARENE, ALPHA-TERPINENE, P-CYMENE, CIS-BETA-OCIMENE, GAMMA.-TERPINENE, TERPINOLENE, LINALOOL, HUMULENE, CIS-NEROLIDOL, GUAIOL, ALPHA-BISABOLOL

Dr. Andrew Hall, Ph.D., Chief Scientific Officer

Ben Witten, MS, MT., Lab Director

Green Scientific Labs info@greenscientificlabs.com 1-833 TEST CBD







Green Scientific Labs uses its best efforts to deliver high quality results and to verify that the data contained therein are based on sound scientific judgment and levels listed are guidelines only and all data was reported based on standard laboratory procedures and deviations. However Green Scientific Labs makes no warranties or claims to that effect and further shall not be liable for any damage or misrepresentation that may result from the use or misuse of the data contained herein in any way. Further, Green Scientific Labs makes no claims regarding representations of the analyzed sample to the larger batch from which it was taken. Data and information in this report are intended solely for the individual(s) for whom samples were submitted and as part of our strict confidentiality policy, Green Scientific Labs can only discuss results with the original client of record.



Order #: 46267 Order Name: LEVEL 3 Batch#: 5000012020 Received: 01/21/2020 Completed: 01/27/2020 Kadenwood Brands https://selectmylevel.com info@selectmylevel.com



PESTICIDE ANALYSIS:

GSL SOP 401 PREPARED: 01/21/2020 17:22:26 UPLOADED: 01/22/2020 15:01:54

GCMS-MS - Shimadzu GCMS-TQ8040

Pesticide	Action Level (ppm)	Results (ppm)	LOQ (ppm)	LOD (ppm)	Pesticide	Action Leve (ppm)	l Results (ppm)		LOD (ppm)
CAPTAN	0.700	N/D	0.003	0.001	CYPERMETHRIN	1.000	N/D	0.003	0.001
CHLORDANE	0.100	N/D	0.003	0.001	FIPRONIL	0.100	N/D	0.003	0.001
CHLORFENAPYR	0.100	N/D	0.003	0.001	FLUDIOXONIL	0.100	N/D	0.003	0.001
COUMAPHOS	0.100	N/D	0.003	0.001	PARATHION-METHYL	0.100	N/D	0.003	0.001
CYFLUTHRIN	2.000	N/D	0.003	0.001	PENTACHLORONITROBENZENI	0.100	N/D	0.003	0.001

LCMS-MS - Shimadzu LCMS-8060

Pesticide	Action Level (ppm)	Results (ppm)	LOQ (ppm)	LOD (ppm)	Pesticide	Action Level (ppm)	Results (ppm)	LOQ (ppm)	LOD (ppm)
ABAMECTIN B1A	0.100	N/D	0.005	0.001	IMIDACLOPRID	5.000	N/D	0.005	0.001
ACEPHATE	0.100	N/D	0.001	0.001	KRESOXIM-METHYL	0.100	N/D	0.010	0.005
ACEQUINOCYL	0.100	N/D	0.001	0.001	MALATHION	0.500	N/D	0.005	0.001
ACETAMIPRID	0.100	N/D	0.005	0.001	METALAXYL	2.000	N/D	0.001	0.001
ALDICARB	0.100	N/D	0.005	0.001	METHIOCARB	0.100	N/D	0.005	0.001
AZOXYSTROBIN	0.100	N/D	0.001	0.001	METHOMYL	1.000	N/D	0.001	0.001
BIFENAZATE	0.100	N/D	0.005	0.001	MEVINPHOS	0.100	N/D	0.001	0.001
BIFENTHRIN	3.000	N/D	0.005	0.001	MYCLOBUTANIL	0.100	N/D	0.005	0.001
BOSCALID	0.100	N/D	0.005	0.001	NALED	0.100	N/D	0.005	0.001
CARBARYL	0.500	N/D	0.003	0.001	OXAMYL	0.500	N/D	0.001	0.001
CARBOFURAN	0.100	N/D	0.001	0.001	PACLOBUTRAZOL	0.100	N/D	0.005	0.001
CHLORANTRANILIPROLE	10.000	N/D	0.005	0.005	PERMETHRINS	0.500	N/D	0.005	0.001
CHLORPYRIFOS	0.100	N/D	0.001	0.001	PHOSMET	0.100	N/D	0.005	0.001
CLOFENTEZINE	0.100	N/D	0.001	0.001	PIPERONYL	2.000	N/D	0.004	0.001
DAMINOZIDE	0.100	N/D	0.005	0.001	BUTOXIDE	3.000	N/D	0.001	0.001
DIAZANON	0.100	N/D	0.001	0.001	PRALLETHRIN	0.100	N/D	0.005	0.005
DICHLORVOS	0.100	N/D	0.005	0.001	PROPICONAZOLE	0.100	N/D	0.010	0.005
DIMETHOATE	0.100	N/D	0.001	0.001	PROPOXUR	0.100	N/D	0.001	0.001
DIMETHOMORPH	2.000	N/D	0.005	0.001	PYRETHRINS	0.500	N/D	0.005	0.005
ETHOPROPHOS	0.100	N/D	0.001	0.001	(PYRETHRIN I)	0.500	IN/D	0.005	0.005
ETOFENPROX	0.100	N/D	0.001	0.001	PYRIDABEN	0.100	N/D	0.005	0.001
ETOXAZOLE	0.100	N/D	0.010	0.005	SPINETORAM	0.100	N/D	0.001	0.001
FENHEXAMID	0.100	N/D	0.005	0.001	SPINOSAD	0.100	N/D	0.001	0.001
FENOXYCARB	0.100	N/D	0.005	0.001	SPIROMESIFEN	0.100	N/D	0.005	0.001
FENPYROXIMATE	0.100	N/D	0.001	0.001	SPIROTETRAMAT	0.100	N/D	0.001	0.001
FLONICAMID	0.100	N/D	0.025	0.010	SPIROXAMINE	0.100	N/D	0.001	0.001
HEXYTHIAZOX	0.100	N/D	0.005	0.001	TEBUCONAZOLE	0.100	N/D	0.005	0.001
IMAZALIL	0.100	N/D	0.005	0.001	THIACLOPRID	0.100	N/D	0.001	0.001
					THIAMETHOXAM	5.000	N/D	0.001	0.001
					TRIFLOXYSTROBIN	0.100	N/D	0.001	0.001

 ${\sf N/D} = {\sf Not\ Detected},\ {\sf A/LOQ} = {\sf Above\ LOQ\ Level},\ {\sf B/LOQ} = {\sf Below\ LOQ\ Level},\ {\sf B/LOD} = {\sf Below\ LOD\ Level}$

Dr. Andrew Hall, Ph.D., Chief Scientific Officer

Ben Witten, MS, MT., Lab Director

Green Scientific Labs info@greenscientificlabs.com 1-833 TEST CBD







Green Scientific Labs uses its best efforts to deliver high quality results and to verify that the data contained therein are based on sound scientific judgment and levels listed are guidelines only and all data was reported based on standard laboratory procedures and deviations. However Green Scientific Labs makes no warranties or claims to that effect and further shall not be liable for any damage or misrepresentation that may result from the use or misuse of the data contained herein in any way. Further, Green Scientific Labs makes no claims regarding representations of the analyzed sample to the larger batch from which it was taken. Data and information in this report are intended solely for the individual(s) for whom samples were submitted and as part of our strict confidentiality policy, Green Scientific Labs can only discuss results with the original client of record.



Order #: 46267 Order Name: LEVEL 3 Batch#: 5000012020 Received: 01/21/2020 Completed: 01/27/2020

Kadenwood Brands https://selectmylevel.com info@selectmylevel.com



RESIDUAL SOLVENTS:

Headspace GCMS - Shimadzu GCMS QP2020 with HS20

GSL SOP 405

Prepared: 01/21/2020 17:16:48 Uploaded: 01/22/2020 16:47:47

Residual Solvent	Action Level (ppm)	Results (ppm)	LOQ (ppm)	LOD (ppm)
ACETONE	5,000	N/D	140	20
ACETONITRILE	410	N/D	25	1
BENZENE	1	N/D	1	0.5
BUTANE	5,000	N/D	50	10
CHLOROFORM	1	N/D	1	0.5
DICHLOROETHANE	1	N/D	1	0.5
DICHLOROMETHANE	1	N/D	1	0.5
ETHANOL	5,000	N/D	140	20
ETHYL ACETATE	5,000	N/D	140	20
ETHYL ETHER	5,000	N/D	140	20
SOPROPYL ALCOHOL	5,000	N/D	140	20
METHANOL	3,000	N/D	100	20
N-HEPTANE	5,000	N/D	140	20
N-HEXANE	290	N/D	18	10
PENTANE	5,000	N/D	140	20
PROPANE	5,000	N/D	20	1
TOLUENE	890	N/D	53	1
TRICHLOROETHENE	1	N/D	0	0
KYLENES	2,170	N/D	130	20

Dr. Andrew Hall, Ph.D., Chief Scientific Officer

Ben Witten, MS, MT., Lab Director

Green Scientific Labs info@greenscientificlabs.com 1-833 TEST CBD







Green Scientific Labs uses its best efforts to deliver high quality results and to verify that the data contained therein are based on sound scientific judgment and levels listed are guidelines only and all data was reported based on standard laboratory procedures and deviations. However Green Scientific Labs makes no warranties or claims to that effect and further shall not be liable for any damage or misrepresentation that may result from the use or misuse of the data contained herein in any way. Further, Green Scientific Labs makes no claims regarding representations of the analyzed sample to the larger batch from which it was taken. Data and information in this report are intended solely for the individual(s) for whom samples were submitted and as part of our strict confidentiality policy, Green Scientific Labs can only discuss results with the original client of record.



Order #: 46267 Order Name: LEVEL 3 Batch#: 5000012020 Received: 01/21/2020 Completed: 01/27/2020

Kadenwood Brands https://selectmylevel.com info@selectmylevel.com



Microbial Analysis:

Microbial Analysis GSL SOP 406

Uploaded: 01/24/2020 21:04:40

PCR - Agilent AriaMX Test	Test Method Used	Device Used	LOD	Allowable Criteria	Actual Result	Pass/Fail
STEC E.COLI*	USP 61/62†	ARIAMX PCR	2 COPIES OF DNA	PRESENCE / ABSENT	BELOW LOD	PASS
SALMONELLA*	USP 61/62†	ARIAMX PCR	5 COPIES OF DNA	PRESENCE / ABSENT	BELOW LOD	PASS
ASPERGILLUS	USP 61/62†	ARIAMX PCR	ASP_LOD***	PRESENCE / ABSENT	BELOW LOD	PASS
YEAST AND MOLD	USP 61/62†	ARIAMX PCR	363.05518 CFU/G**	1,000	BELOW THRESHOLD	PASS
TOTAL AEROBIC BACTERIA	USP 61/62†	ARIAMX PCR	0.25316 CFU/G**	10,000	BELOW THRESHOLD	PASS
COLIFORM	USP 61/62†	ARIAMX PCR	3.41539 CFU/G**	100	BELOW THRESHOLD	PASS
ENTEROBACTERIACEAE	USP 61/62†	ARIAMX PCR	0.32951 CFU/G**	100	BELOW THRESHOLD	PASS

[†] USP 61 (enumeration of bacteria TAC, TYM, and ENT/Coliform), USP 62 (identifying specific species E.coli Aspergillus etc) * STEC and Salmonella run as Multiplex

Dr. Andrew Hall, Ph.D., Chief Scientific Officer

Ben Witten, MS, MT., Lab Director

Green Scientific Labs info@greenscientificlabs.com 1-833 TEST CBD







Green Scientific Labs uses its best efforts to deliver high quality results and to verify that the data contained therein are based on sound scientific judgment and levels listed are guidelines only and all data was reported based on standard laboratory procedures and deviations. However Green Scientific Labs makes no warranties or claims to that effect and further shall not be liable for any damage or misrepresentation that may result from the use or misuse of the data contained herein in any way. Further, Green Scientific Labs makes no claims regarding representations of the analyzed sample to the larger batch from which it was taken. Data and information in this report are intended solely for the individual(s) for whom samples were submitted and as part of our strict confidentiality policy, Green Scientific Labs can only discuss results with the original client of record.

^{**} CFU/g Calculation based on Select Category Type Gummy MIP/Extract Flower matrix

^{***} Flavus = 2 Copies of DNA / Furnigatis = 2 Copies of DNA Niger = 20 Copies of DNA / Terrus = 10 copies of DNA



Order #: 46267 Order Name: LEVEL 3 Batch#: 5000012020 Received: 01/21/2020 Completed: 01/27/2020 **Kadenwood Brands** https://selectmylevel.com info@selectmylevel.com



Mycotoxin Analysis:

LC-MS - Shimadzu LCMS-8060 GSL SOP 401

Uploaded: 01/22/2020 15:01:53

Analyte	Action LvI (ppb)	Results (ppb)
AFLATOXIN B1	20	N/D
AFLATOXIN B2	20	N/D
AFLATOXIN G1	20	N/D
AFLATOXIN G2	20	N/D
OCHRATOXIN A	20	N/D

LOQ is 4ppb, LOD is 1ppb

Heavy Metals Analysis:

ICP-MS - Shimadzu ICPMS-2030

GSL SOP 403

Uploaded: 01/22/2020 18:42:14

Metal	Action Level (ppb)	Result (ppb)
ARSENIC (AS)	200	B/LOQ
CADMIUM (CD)	200	B/LOQ
MERCURY (HG)	100	B/LOQ
LEAD (PB)	500	B/LOQ

Lower Limit of Quantitation (LOQ) is 75 ppb

Water Activity:

HD-3A Water Activity Meter - GSL SOP 407

Uploaded: 01/22/2020 16:43:17

Water

0.37

Filth and Foreign Materials Analysis:

Microscope - Amscope Simul-Focal Trinocular Stereo Zoom Microscope - GSL SOP 409

Uploaded: 01/22/2020 16:51:29

Pass: No Foreign Materials Detected

Dr. Andrew Hall, Ph.D., Chief Scientific Officer

Ben Witten, MS, MT., Lab Director

Green Scientific Labs info@greenscientificlabs.com 1-833 TEST CBD







Green Scientific Labs uses its best efforts to deliver high quality results and to verify that the data contained therein are based on sound scientific judgment and levels listed are guidelines only and all data was reported based on standard laboratory procedures and deviations. However Green Scientific Labs makes no warranties or claims to that effect and further shall not be liable for any damage or misrepresentation that may result from the use or misuse of the data contained herein in any way. Further, Green Scientific Labs makes no claims regarding representations of the analyzed sample to the larger batch from which it was taken. Data and information in this report are intended solely for the individual(s) for whom samples were submitted and as part of our strict confidentiality policy, Green Scientific Labs can only discuss results with the original client of record.